

UFOP Market Information Oilseeds and Biofuels

Contents

Producer prices

Wholesale prices.....2

Rapeseed

Rapeseed oil, palmoil

Rapeseed meal

Rapeseed cake

Cold pressed rapeseed oil

Fuels3

Wholesale prices

Prices at the pump

Fuel consumption

Highlights 4ff.

Price trends

Mean price	Week 36	Previous week	Trend					
Producer prices in EUR/t								
Rapeseed	355,03	349,92	7					
Wholesale prices in EUR/t								
Rapeseed	378,00	375,00	7					
Rapeseed oil	766,00	763,00	71					
Rapseseed meal	221,00	231,00	7					
Rapeseed cake*	271,70	320,68	7					
Rapeseed future	384,00	387,75	7					
Wholesale prices in ct/l, net								
Biodiesel	128,32	126,02	7					
Rs oil fuel	148,85	164,98	7					
Consumer prices in ct/l incl. VAT								
Bio fuel oil	96,46	93,81	7					
Diesel	145,54	143,61	7					
Futures in US-\$/barrel								
WTI, Nymex	107,23	110,10	Ä					

* = compared with previous month, rapeseed cake with at least 10 % fat, rapeseed meal 0 %

Market Headlines

Oilseeds

- · Poor growing conditions for US-soya send oilseed prices soaring
- German rapeseed harvest, better than expected at 5.8 million tonnes
- Rapeseed market calm, oil mills well supplied, producers don't sell

Oilmeals and oilcake

- Lots of room for speculations before US soybean harvest, soybean meal remains high priced and short in supply
- Supply of rapeseed meal adequate, first batches are unloaded onto the market
- Oilseed cake EUR 70 EUR per tonne below the year-ago level

Vegetable oils

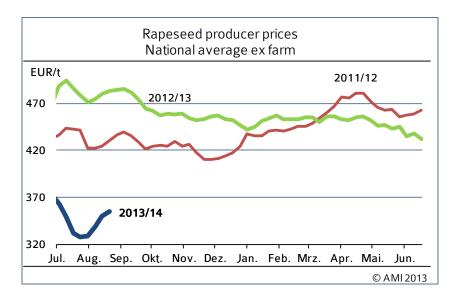
- Prices slide sharply as the season starts, but are recovering slightly
- Demand picks up seasonally, volatile prices slow trading.
- US soybean rally sends soybean oil prices soaring to EUR 25 per tonne above the rapeseed oil level

Biofuel

- Crude oil prices on the rise, scarcity of supply hikes biodiesel prices
- Fuel from decentralised oil mills only 5 cent per litre above diesel



Market prices



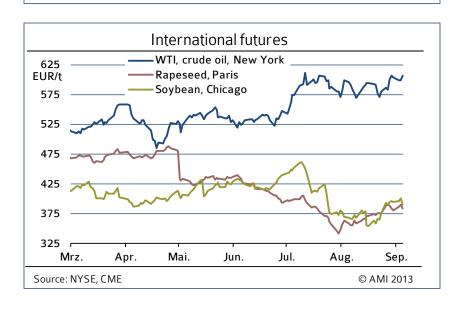
Wholesale prices In EUR/t on 30.07.2013, (collected at mills and trade) Rapeseed 2012 Rapeseed Rapeseed oil Palmoil fob fob cif franko Spot 378 221 766 638 Previous week 231 375 763 653 Source: AMI

Contract prices for rapeseed cake & cold-pressed rapeseed oil

Ex works in EUR/t (reported by mills/traders on 27.08.2013)

Rapeseed cake			cold-pressed rapeseed oil in Cent/l				
Monthly	Price	Previous					
production	range	month	Feed oil	DIN 51605	Fuel		
< 100 t	270-317,5	320-340	93,20	94,50	148,85		
> 100 t	255-288	320-337,50	VM: 101,20	103,20	164,98		
Note: nm – nrevious month: crude raneseed oil excl. tax							

Note: pm = previous month; crude rapeseed oil excl. tax Source: AMI



Rapeseed

Prospects of a reduced US soybean crop due to heat and drought fuelled futures quotes and also sent prices climbing on the German rapeseed market. After prices hit bottom at the beginning of August, bids have been raised EUR 27/t, but are still EUR 130/t below the year-ago level.

Rapeseed oil

In the wake of firm quotations for raw material, prices for vegetable oils have recently also risen. After new-crop rapeseed had been priced, prices asked for nearby rapeseed oil slumped by EUR 140/t at the beginning of August. However, in the meantime they have recovered by EUR 37/t.

Rapeseed cake

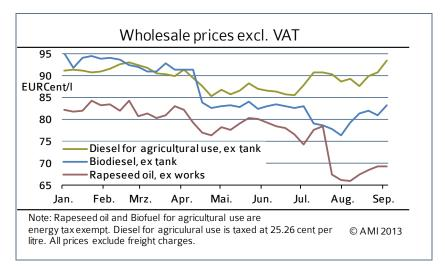
In August 2013, decentralised oil mills on average asked for EUR 272/t for rapeseed cake for prompt delivery. This was around EUR 50/t less than the previous month. The biggest drop was seen in prices asked from compound feed companies. In northeastern Germany, most recent wholesale prices for rapeseed cake for September delivery were EUR 241/t, up EUR 16/t on the previous month.

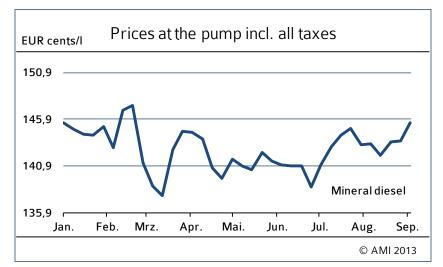
Cold pressed oil

Rapeseed processing in the decentralised oil mills is slow to get going. The large supplies of oil are unloaded onto the market. This year's delay in harvesting rapeseed is another factor. The poor marketing conditions for cold pressed rapeseed oil have considerably slowed processing anyway. Due to the new calculation based on the 2013 rapeseed crop, which costs EUR 30/t less than the 2012 crop, asking prices plummeted in some cases. At the same time, wholesale prices for rapeseed meal and extracted rapeseed oil also went down. However, recent prices have tended firm again. The US weather markets also have an impact on prices in Germany. In August 2013, decentralised oil mills offered cold pressed rapeseed oil at lower prices than the previous month. In the meantime, prices have gone up again.

Current market data, analyses and comments on www.ami-informiert.de for free

Biodiesel/ mineral Diesel





Domestic consumption in 2013								
in 1.000 t						Cumulated		
	Jan.	Feb.	March	April	Mai	June	2013	2012
Biodiesel for blending	144,6	156,6	182,8	153,1	197,5	189,8	1.014,2	1.169,5
Pure biodiesel b)	7,2	3,0	9,2	1,4	2,4	0,6	23,8	53,8
Biodiesel total	151,8	159,6	192,0	154,5	199,8	190,4	1.038,0	1.223,3
Pure plant oil (PPO) b)	0,1	0,0	0,1	0,1	0,1	0,1	0,5	8,9
Biodiesel & PPO	151,9	159,7	192,1	154,6	200,0	190,5	1.038,5	1.232,2
Diesel	2.493,9	2.444,4	2.716,6	2.970,1	2.822,8	2.872,3	16.320,0	16.340,4
Biodiesel share in blending	5,8 %	6,4 %	6,7 %	5,2 %	7,0 %	6,6 %	6,2 %	7,2 %
Biodiesel + diesel + PPO	2.501,2	2.447,4	2.725,9	2.971,6	2.825,3	2.872,9	16.344,3	16.403,1
Share biodiesel & PPO	6,1 %	6,5 %	7,0 %	5,2 %	7,1 %	6,6 %	6,4 %	7,5 %
Bioethanol ETBE a)	10,1	11,3	15,2	11,5	11,0	11,6	70,6	75,0
Bioethanol for blending	85,8	78,4	82,7	89,6	94,5	95,5	506,0	542,2
Bioethanol E 85	1,3	1,0	1,2	1,3	1,2	1,2	7,2	10,7
Bioethanol total	97,2	90,7	99,1	102,3	106,6	108,2	582,7	626,0
Gasoline	1.377,7	1.324,2	1.490,3	1.582,6	1.597,5	1.570,4	8.942,7	9.231,8
Gasoline + bioethanol c)	1.378,8	1.325,0	1.491,3	1.583,7	1.598,5	1.571,5	8.948,7	9.240,6
Share bioethanol c)	7,0 %	6,8 %	6,6 %	6,5 %	6,7 %	6,9 %	6,5 %	6,8 %

Note: a) Volume percent of bioethanol in ETBE = 47 %; b) source: Statistisches Bundesamt, 'Taxation of energy products', chapter II: energy products (excluding heating fuels); taxation without amounts according to § 46 and § 47 EnergieStG; c) The proportion of gasoline fuels contained in bioethanol fuels have been offset; cumulated figures include (unpublished) revised monthly BAFA data. Source: Bundesamt für Wirtschaft und Ausfuhrkontrolle, AMI

Wholesale prices

Scarce supply of biodiesel, combined with increasing demand, has recently resulted in climbing prices. Prices asked were also driven up by a general rise in fuel prices due to the firm mineral oil prices. Agricultural diesel rose particularly sharply, widening the gap between agricultural diesel and biodiesel and rapeseed oil in particular.

Prices at the pump

The plans for military action against Syria have recently sent crude oil prices at the futures exchange soaring and raised fuel prices at the petrol stations as a result. However, the current average price of 145 euro cents is still 10 euro cents away from last year's mid August high.

Fuel consumption

In the first half year of 2013, fuel consumption was down on the previous year. Consumption of biofuels went down more sharply, further reducing the volume of biofuels in diesel fuel and petrol. About 1.01 million tonnes of biodiesel were used in blends, down 13 per cent year-on-year. Consumption of pure biodiesel fuel collapsed to 603 tonnes in June 2013. As a result, the half-year total amounts to fewer than 24,000 tonnes. This is not even half the year-ago volume. Consumption of vegetable oil fuel has also become marginal. The BAFA recorded only 466 tonnes for the first half-year of 2013. This was just about 5 per cent of the year-ago amount. The share of biodiesel used in diesel fuel fell to 6.35 per cent, clearly below the 2012 level of 7.5 per cent. Bioethanol consumption was also down on last year's period. Whereas bioethanol in blends dropped 7 per cent from 2012 and bioethanol for ETBE production went down 6 per cent, E85 consumption crashed by one third.

Biodiesel/ Bioethanol

External Trade of Germany in tones							
	Import July/June			Export July/June			
Products	11/12	12/13	+/- %	11/12	12/13	+/-%	
Oilseed	8.190.576	8.157.843	-0,4	306.621	251.185	-18,1	
Rapeseed	4.124.653	3.791.791	-8,1	158.873	128.049	-19,4	
Soybean	3.262.808	3.518.545	+7,8	44.358	30.538	-31,2	
Sunflower	462.458	473.351	+2,4	47.663	34.684	-27,2	
Oil meal	4.730.038	4.278.940	-9,5	3.179.675	3.335.971	+4,9	
Soya meal	3.536.884	3.041.394	-14,0	1.464.621	1.519.115	+3,7	
Rapeseed meal	327.913	335.378	+2,3	1.483.309	1.631.329	+10,0	
Oil	3.155.326	2.899.481	-8,1	1.958.522	2.473.168	+26,3	
Rapeseed Oil	476.787	120.892	-74,6	586.357	1.013.897	+72,9	
Soya Oil	71.657	77.819	+8,6	363.056	390.470	+7,6	
Sunflower Oil	204.188	163.037	-20,2	44.946	30.129	-33,0	
Palmoil	1.182.663	1.325.642	+12,1	240.400	301.856	+25,6	
Fuels							
Biodiesel	879.804	652.145	-25,9	1.149.033	1.348.310	+17,3	
Bioethanol	295.043	440.551	+49,3	54.453	37.156	-31,8	
Source: Federal Statistical Office							

Foreign trade

Biodiesel imports in the 2012/13 marketing year came down one fourth from the previous year to 652,145 tonnes. The majority (around 97 per cent of the total quantity) was imported from EU member states. The Netherlands (372,002 tonnes) and Belgium (154,511 tonnes) were the main suppliers. However, these figures also include unquantifiable imports from third countries. All EU trading partners, with the exception of Poland and Austria, supplied less biodiesel to Germany in 2012/13 than the previous marketing year. Significant quantities of biodiesel were also imported from Indonesia and Malaysia. Whereas Malaysia delivered 2,798 tonnes (more than ten times the year-ago amount), imports from Indonesia slumped to 5,007 tonnes (one fourth the year-ago level). At the same time, biodiesel exports in the marketing year 2012/13 increased to 1.35 million tonnes.

This was 17 per cent up on the 2011/12 figure, but 22,600 tonnes below the 2010/11 record. The main destination was the Netherlands (receiving one fourth of the total shipments), followed by Austria and the Czech Republic (well over 17,000 tonnes or 13 per cent each). About 95 per cent of German biodiesel exports went to EU states. Apart from that, significant quantities were only sold to the US in 2012/13. Exports to the US amounted to 61,062 tonnes. This was 73 times the year-ago level.