## ufop

# UFOP Market Information Oilseeds and Biofuels

### Contents

Producer prices
Wholesale prices2
Rapeseed
Rapeseed oil, palm oil
Rapeseed meal
Rapeseed expeller
Fuels3 Wholesale prices Prices at the pump Fuel consumption
Highlights4ff.

Price trends							
Mean price	Week 35	Previous week	Trend				
Producer prices in EUR/t							
Rapeseed	549,22	540,87	7				
Wholesale prices in EUR/t							
Rapeseed	577	582	Å				
Rapeseed oil	1.260	1.300	K				
Rapseseed meal	262	268	Å				
Rapeseed cake*	299	299	<b>→</b>				
Rapeseed future	564,25	577,25	Å				
Wholesale prices	/holesale prices in ct/l, excl. VAT						
Biodiesel	175,44	176,60	4				
Consumer prices	in ct/l incl.	VAT					
Diesel	141,12	139,60	7				
Futures in US-\$/barrel							
WTI, Nymex	68,59	68,36	7				
* = compared with by mills, rapeseed rapeseed meal 0 %	cake with a						

### **Market Headlines**

#### Oilseeds

- Rapeseed prices reached record levels, contract-based delivery was steady, little new business with contracts for 2022 crop being slightly brisker.
- Rapeseed sowings were underway in good conditions.
- Soybean prices continued to be a pawn in the US weather market, harvest outlook in the Midwest was lowered after drought.

### Oilseed meals and oilcakes

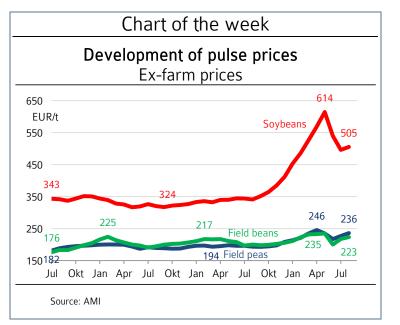
- Supply in nearby positions was tight, prices shot up in second half of the month, demand continued to be focused on nearby positions.
- Soybean meal was fairly stable at a comparatively high level, supply and demand were well balanced.

#### Vegetable oils

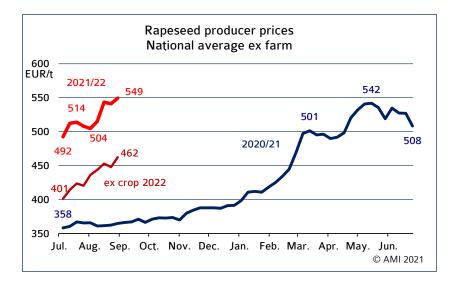
- Rapeseed oil prices received support from tight supply and rising rapeseed prices.
- Supply of palm oil was very scarce in the EU, EU imports are down 30 per cent year-on-year this season due to corona-related production bottlenecks in the country of origin.

#### Fuels

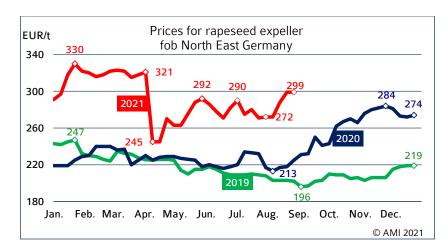
- Demand for biodiesel moved into gear with prices 60 per cent higher year-on-year, buying interest in UCOME or UCOME blends was strong.
- Hurricane damage in the US and weak US dollar stopped weakening trend of crude oil prices.



## Market prices



Wholesale	prices							
in EUR/t on 31	in EUR/t on 31.08.2021, (collected at mills and trade)							
	Rapeseed 2021 franko	Rapeseed fob	Rapeseed oil fob	Palmoil cif				
Spot	577	262	1 260	1048				
Previous week Source: AMI	582	268	1 300	1048				





#### Rapeseed

The rapeseed harvest was complete except for a few residual areas, and sowings were underway. This time slot will end in just over a week. The unsatisfactory harvest figures are not just a German phenomenon, as the harvest was also weak in other rapeseed-producing countries in the northern hemisphere due to adverse weather conditions. The new crop year has started with tight supply, especially because the main supplier, Canada, is set to harvest just under 3 million tonnes less than the previous year due to drought. New business was moderate on the German cash market, with mainly contract rapeseed being moved. Nevertheless, prices continued to rise, reaching record levels.

#### Rapeseed oil

Spot rapeseed oil was hardly offered, with premiums for occasional volumes at around EUR 200 per tonne. Further forward positions also increased with the result that rapeseed oil once again built up a clear price gap with other oils. More specifically, in view of foreseeable abundant supply in 2021/22, prices of sunflower oil declined to a level lower than that of soybean oil.

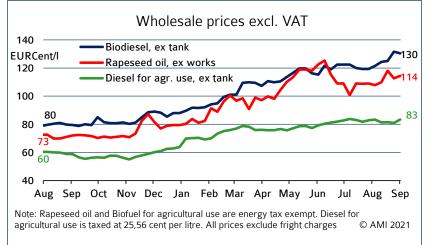
#### Rapeseed expeller

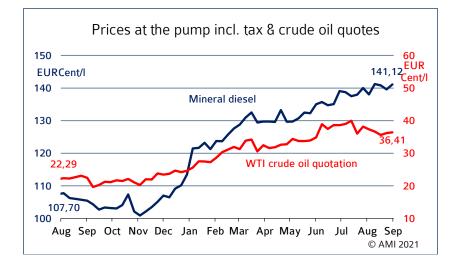
Supply from oil mills, mainly in Eastern Germany, was much sought after and did not meet demand. This led to a strong surge in prices. The level of EUR 300 per tonne was in sight again. Buyers also had to fork out more for extracted rapeseed meal in August than the previous month, because supply increasingly dwindled while feedstock costs climbed steadily.

#### Wholesale prices

Prices of biodiesel and especially UCOME rose in August. The increase was due to scarce supply, the rise in feedstocks prices and growth in demand. The average monthly price of biodiesel at the wholesale level was just less than 126 euro cents per litre. This was 57 per cent more than a year ago. The higher prices were also reflected in consumption, which dropped almost one fifth in the first half of 2021.

# Biodiesel/ mineral Diesel





in 1.000 t							cumu	lated
	Jan.	Feb.	March	April	May	June	2021	2020
Biodiesel for blending	172,2	157,7	182,5	211,3	204,7	210,0	1.138,9	1.416,5
Diesel	2.033,9	2.065,2	2.727,4	2.574,1	2.523,0	2.885,7	14.848,2	15.395,4
Biodiesel + diesel	2.206,1	2.222,9	2.909,9	2.785,4	2.727,7	3.095,7	15.987,2	16.811,8
Share biodiesel	7,8 %	7,1 %	6,3 %	7,6 %	7,5 %	6,8 %	7,1 %	8,4 %
Bioethanol ETBE a)	10,6	9,2	13,4	13,2	14,1	10,9	71,5	60,7
Bioethanol for blending	65,2	50,6	67,9	76,9	90, 1	85,2	435,9	464,9
Bioethanol total	75,8	59,8	81,3	90,1	104,3	96,2	507,4	525,6
Gasoline	948,5	956,5	1.248,8	1.177,3	1.214,4	1.392,9	7.031,2	7.213,1
Gasoline + bioethanol	1.024,3	1.016,2	1.330,0	1.267,5	1.318,7	1.489,1	7.538,6	7.738,8
Share bioethanol	7,4 %	5,9 %	6,1 %	7,1 %	7,9 %	6,5 %	6,7 %	6,8 %
Note: a) Volume percent of bioethanol in	ETBE = 47	%; cumula	ted figures	include (ur	published)	revised m	onthly BAFA	data

#### Prices at the pump

The price surge at the filling stations slightly slowed in August. Nevertheless, the average price recorded was just less than 0.1 per cent above the July level at 139.9 euro cents per litre. Consequently, the development of prices at the pump did not reflect the trend set by crude futures, which trended consistently weaker in New York until 20 August 21. The average monthly nearby price was down 7 per cent on the previous month's mark. The decline was due to prospects of dwindling economic power and demand for fuel on account of the growing number of corona cases in Southeast Asia. The fact that prices did not slide further was recently due to Hurricane Ida which damaged US oil production facilities and refineries and massively affected shipments.

### Consumption

#### <u>Biodiesel</u>

June 21 consumption of biodiesel increased 3 per cent to 210,047 tonnes compared to the previous month. This was also clearly above average, but yet down 16 per cent year-onyear. Consumption of diesel reached a volume of just less than 2.9 million tonnes in June 2021. This was very close to pre-Covid 19 levels and the highest consumption of biodiesel recorded since November 2019. Consumption was up as much as 12.6 per cent compared to the same month a year earlier and even 14.4 per cent compared to May 2021. The increase brought down the incorporation rate significantly to 6.8 per cent, a level below the halfyear average and clearly below the 8.9 per cent recorded in June 20.

#### **Bioethanol**

The use of bioethanol suffered a decline in June 21. At 96,158 tonnes, consumption was down 8 per cent on the previous month. Above all, the use of bioethanol in ETBE dropped almost 23 per cent. June 21 use of bioethanol in blends declined 5.5 per cent, but remained 5 per cent higher than in the same month a year earlier.